Group Color:	
Subgroup Number:	



# **How Science Works**

## Module 1

Class Qu	estion:	

Scientist (Your Name):	
Teacher's Name:	
SciTrek Volunteer's Name	:

### **VOCABULARY**

Science: The study of the material world using human reason. The scientific method is the way humans reason and apply logic to data to help gain knowledge of the world.

- **Observation:** A description using your five senses. This could include contents, mass, size, color, temperature, smell, texture ...
- **Opinion:** Something you believe or feel. Not a fact or observation.
- **Inference:** A guess based on past experiences.
- **Testable Question:** A question for which an experiment can be designed to answer.
- Non-Testable Question: A question for which an experiment cannot be designed to answer. For example, questions involving things that cannot be measured/ observed or things that are not well defined/opinions.
- **Experimental Set-Up:** The materials, changing variable, and controls that are needed for an experiment.
- **Experiment:** A test or trial to discover something unknown.
- **Procedure:** A set of steps to conduct an experiment. 0
- **Controls:** The variables that are not changed in an experiment.
- Changing Variable (Independent Variable): The variable that is purposely changed in an experiment.
- Results/Data (Dependent Variable): The measurements/observations of the experiment, which are influenced/determined by the changing variable.
- **Prediction:** What you expect to happen based off of previous measurements/observations.
- Scientific Practices: A series of activities that scientists participate in to both understand the world around them and to communicate their results with others. The specific practice worked on in this module is conclusions.
- **Technique:** A method for a specific task.
- **Conclusion:** A claim supported by data.
- **Claim:** A statement that can be tested. The explanation of the data; the first part of a conclusion.
- **Data:** Evidence collected from experiment(s) (measurements or observations); the second part of a conclusion.
- **Shadow:** An area where direct light cannot be reached because it is blocked by an object.
- **Light:** A form of energy that makes it possible to see things.
- Ring Stand: A device made from a metal pole with a solid firm base that is used to hold scientific equipment.
- Clamp: A device that can be installed on a ring stand to hold equipment such as flashlights.
- **Angle:** A measurement telling the separation between two lines that meet at one point.
- **Dimension:** A measurable extent of some kind, such as height, width, or length.

**Symmetrical:** Made up of similar parts facing each other.



Ring Stand with Clamp

Symmetrical Not Symmetrical

# TECHNIQUE Protractors

Outer Scale

Origin

(clear)


Protractors are used to measure and draw angles.

How to measure an angle using a protractor:

- Line up the origin with the center point of the block and place the baseline parallel to the bottom of the block.
- 2. Move the swing arm to point to the center of the flashlight.
- 3. The angle is the value on the outer clear scale, on the clear side of the swing arm.

Identify the angle of the flashlight in relation to the box.

1. 2.



4.

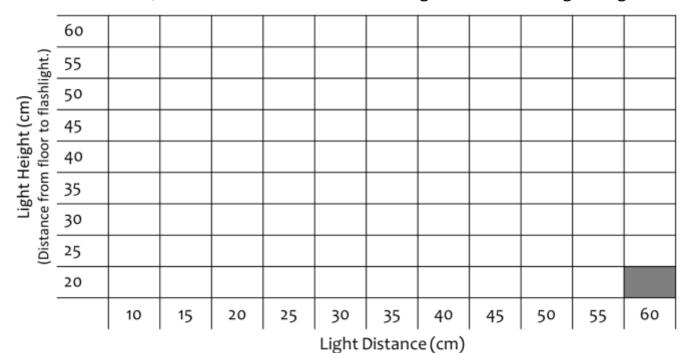


(measurement should be taken from clear side)

## **OBSERVATIONS**

Experimental Set-Up:				

On the chart below, color the box that indicates the light distance and light height.



(Distance out along floor from the block to string hanging from the flashlight.)

Light Color:	Light	White Light
Shadow Color:		
Shadow Length: (Length of longest part of the shadow)		
Shadow Width: (Width of the widest part of the shadow)		

Describe what happened during the experiment:					

# **VARIABLES**

Variable	How will changing this variable affect the shadows?		
	<del></del>		
	<del></del>		

# **Experimental Considerations:**

- 1. You will only have access to the materials on the materials page.
- 2. You will only have access to one flashlight with white light and the light must be focused and pointed directly at the center of the block.
- 3. All objects will be rectangular blocks and you will only be able to change one dimension of the block.

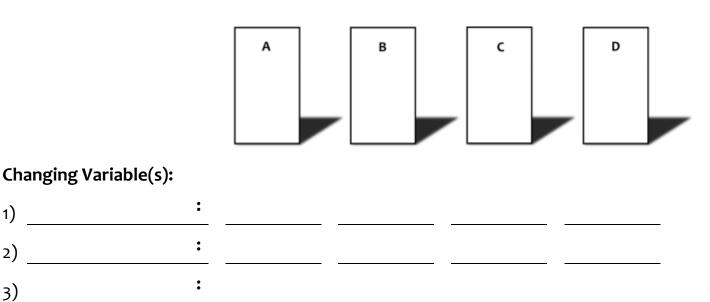
Changing Variable(s) (Independent Variable(s))

variable(s) (max three) you would like to test. For each changing variable you select, discuss with your subgroup why you think that variable will affect the shadow.
Changing Variable 1: Discuss with your subgroup how you think <b>changing variable 1</b> will affect the shadow.
Changing Variable 2 (optional): Discuss with your subgroup how you think <b>changing variable 2</b> will affect the shadow.
Changing Variable 3 (optional): Discuss with your subgroup how you think <b>changing variable 3</b> will affect the shadow.
What will you measure? (circle one) Shadow Length Shadow Width
QUESTION
Question our subgroup will investigate:
If we change the
what will happen to the?  insert what you are measuring/observing (dependent variable)
SciTrek Member Approval

Get a materials page from your volunteer and fill it out before moving onto the experimental set-up.

### **EXPERIMENTAL SET-UP**

Write your changing variable(s) (Ex: block height) and the values (Ex: 5 cm) you will use for your trials under each block.



## Controls (variables you will hold constant):

Write your controls and the values you will use in all your trials (control/value, Ex: light color/white).

Light Color / White	
1	1
1	1

SciTrek Member Approval: \_\_\_\_\_

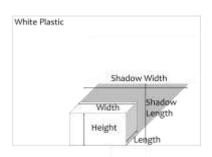
# PROCEDURE

## **Procedure Note:**

	SciTrek Member Approval:
٠.	
•	
ļ.	
•	
3.	
•	

# Underline controls, circle changing variables, and box information about data collection

# RESULTS Table



Fill out the table for each of your trials. For the variables that remain constant, write the value in *Trial A*. Then, draw an arrow through each box indicating the variable is a control.

	Variables	Trial A	Trial B	Trial C	Trial D
	Light Color:	White			-
Block Height:					
	Block Width:				
	Block Length:				
L	ight Distance:				
	Light Height:				
	Light Angle:				
	Other Variable				
	Other Variable				
	Predictions	Trial A	Trial B	Trial C	Trial D
Put an "S" in the trial that will give the smallest shadow length/width and a "B" in the trial that will give the biggest shadow length/width.					
	Data	Trial A	Trial B	Trial C	Trial D
·s	Shadow				
nent	Length				
Measurements:	Or				
Mea:	Width				
	(Circle one)		  -(-):-()+		

The independent variable(s) is(are) the changing variable(s) and the dependent variable is the measurement.

# **RESULTS**

# Graph

☐ Determine a numbers on ☐ Label the x-a Changing va ☐ On your resu measurement Plot your data in i ☐ Write the ch column. ☐ Graph your	n approp the given xis (horiz riable #2 a ilts table, nt, and 4 l ncreasing nanging v	cal) with what you riate scale which was lines. ontal) with your cand #3 will only be label your measurbeing the trial with gorder. ariable value(s) (E	u measured, include will allow you to go hanging variable (se filled in if you have rements from 1 to a the largest meas ex: 3 cm) for the tries the measurements	ling units (Ex: Shadraph all of your dass) #1, #2, and #3 (Exe 2 or 3 changing 4, with 1 being the urement.	variables. e trial with the sma	e the
ор	<b>P</b> • • • • • •					
_						
_						
_						
_						
_						
_						
_						
	0 –					
Changing Variable #1	:					
Changing Variable #2	:					

### **Conclusions**

- 1. **Directions:** Fill in the missing definition.
  - Conclusion:
    - **Claim:** A statement that can be tested. The explanation of the data, the first part of a conclusion.
      - Ex: Donuts have more fat than toast
    - Data: Evidence collected from experiment(s) (measurements or observations), the second part of a conclusion.
      - Ex: 1 serving of donuts has 11 grams of fat while 1 serving of toast has 5 grams of fat.
- 2. Directions: Circle if the statement is a CLAIM, DATA, or an OPINION.

а.	out of 10 people, only 3 can ride a unicycle	Claim	Data	Opinion
b.	puppies are cute	Claim	Data	Opinion
с.	people who get 4 hours of sleep experience dizziness	Claim	Data	Opinion
d.	ants were observed on syrup, starbursts, and frosted flakes	Claim	Data	Opinion
e.	the fastest land animal in the world is the cheetah	Claim	Data	Opinion
f.	when 2 mL of vinegar was mixed with 2 g of baking soda, 1 L of gas was produced	Claim	Data	Opinion
g.	the more simple the flower, the more bees on the flower	Claim	Data	Opinion

### Conclusions

**3. Directions:** Draw a line connecting claims with the correct data. If there is no data that supports the claim, do not draw a line.

Claim  1. More people go to soccer matches than basketball games	Because	Data  a. 1 ml of diet coke weighs 5 g and 1 ml of coke weighs 1.1 g.
2. Spicy food causes heartburn		b. 50% of people get heartburn when they use hot sauce and 10% of people get heartburn when they don't use hot sauce.
3. Cars increase air pollution		c. The air has been observed to be brown in areas with large numbers of cars.
4. Diet coke weighs less than regular coke		d. 10 people went to the movies, while 15 went shopping.

### **Conclusions**

	Variables	Trial A	Trial B
Light Color:		White	
	Block Height:	9 cm	
Block Width:		7 cm	<b></b>
Light Distance:		50 cm	
Light Height:		30 cm	
Light Angle:		30°	60°
Data		Trial A	Trial B
Measurements:	Shadow Length:	6 cm	10 cm

**4. Directions:** <u>Step 1:</u> Identify the following statements as either CLAIM or DATA and write a C or D on the line. <u>Step 2:</u> Look at the results table and circle if the statement is a correct claim, correct data, or incorrect. Statements are INCORRECT if the statement does not agree with the data table or has not been tested.

		<u>Step 1:</u> Statement Type: C or D		able, is the stat correct data, o	
а.	the light height affects the length of the shadow		Correct Claim	Correct Data	Incorrect
b.	a larger light angle will result in a longer shadow		Correct Claim	Correct Data	Incorrect
с.	when a block is 9 cm tall, different light angles give different shadow lengths		Correct Claim	Correct Data	Incorrect
d.	when the light angle was 60°, the shadow length was 6 cm		Correct Claim	Correct Data	Incorrect
Wha	t data can be used to support claim b	above?			

## Conclusions

	Variables	Trial A	Trial B
	Light Color:	White	<b></b>
Block Height:		6 cm	10 cm
Block Width:		7 cm	<b></b>
Light Distance:		30 cm	50 cm
Light Height:		25 cm	
Light Angle:		90°	
Data		Trial A	Trial B
Measurements:	Shadow Length:	5 cm	13 cm

5.		Statement Type: C or D		able, is the state correct data, or	
a.	the brighter the light, the longer the shadow		Correct Claim	Correct Data	Incorrect
b.	when the block height was 6 cm, the shadow length was 5 cm, and when the block height was 10 cm, the shadow length was 13 cm		Correct Claim	Correct Data	Incorrect
c.	when the block height is smaller, the shadow length is longer		Correct Claim	Correct Data	Incorrect
d.	the longer the light distance, the longer the shadow length		Correct Claim	Correct Data	Incorrect
f no	claim can be made from the data state	why not			
f no	claim can be made from the results, ca	n you make NO	a conclusio	on?	

### **Conclusions**

6. Directions: Decide if a claim/conclusion can be made for each of the following results tables and graph.

Table A

Variables	Trial A	Trial B
Light Color:	White	<b></b>
Block Height:	8 cm	4 cm
Block Width:	3 cm	
Light Distance:	25 cm	30 cm
Light Height:	35 cm	<b></b>
Light Angle:	45°	60°
Data	Trial A	Trial B
Shadow Length:	8 cm	6 cm

Table B

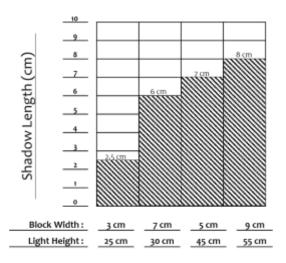
Variables	Trial A	Trial B
Light Color:	White	
Block Height:	10 cm	
Block Width:	7 cm	<b>•</b>
Light Distance:	40 cm	
Light Height:	10 cm	40 cm
Light Angle:	90°	<b></b>
Data	Trial A	Trial B
Shadow Length:	8 cm	6 cm

Can this scientist make a claim/conclusion? \_\_\_\_\_ Can this scientist make a claim/conclusion? \_\_\_\_\_

Table C

Variables	Trial A	Trial B
Light Color:	White	<b></b>
Block Height:	5 cm	9 cm
Block Width:	7 cm	<b></b>
Light Distance:	45 cm	
Light Height:	30 cm	<del></del>
Light Angle:	30°	<b></b>
Data	Trial A	Trial B
Shadow Length:	2 cm	5 cm

Graph D



Can this scientist make a claim/conclusion? \_\_\_\_\_ Can this scientist make a claim/conclusion? \_\_\_\_\_

# **CONCLUSION**

# Making a Conclusion from Your Data

How many changing variables did you have in your experiment?
Can you make a conclusion from your data?  YES  NO
IF NO
Why?
IF YES
CONCLUSION
We can conclude
Claim
because
data (measurements/observations)

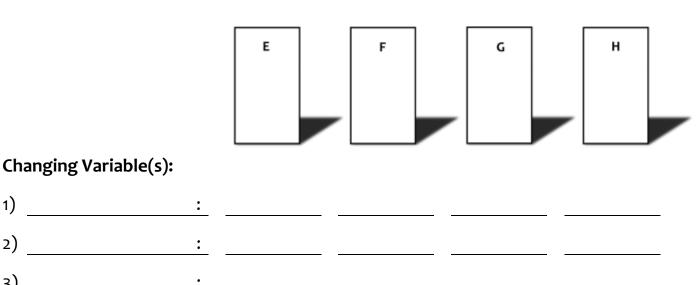
SciTrek Member Approval:

Changing Variable(s) (Independent	Variable(s))
For your second experiment, decidest.	le which variable(s) (max three) you would like to
Changing Variable 1:	
Changing Variable 2 (optional):	
Changing Variable 3 (optional):	
What will you measure? (circle one	Shadow Length Shadow Width
	QUESTION
Question our subgroup will investi	gate:
If we change the  what will happen to the	insert each changing variable (independent variable)  insert what you are measuring/observing (dependent variable)
	SciTrek Member Approval:

Get a materials page from your volunteer and fill it out before moving onto the experimental set-up.

### **EXPERIMENTAL SET-UP**

Write your changing variable(s) (Ex: block height) and the values (Ex: 5 cm) you will use for your trials under each block.



## Controls (variables you will hold constant):

**Changing Variable(s):** 

Write your controls and the values you will use in all your trials (control/value, Ex: light color/white).

Light Color	1	White	
	1		1
	1		1

SciTrek Member Approval:

# **PROCEDURE**

### **Procedure Note:**

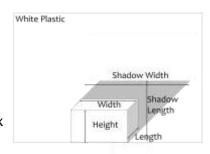
	Make sure to include all values of your changing variable(s) in the procedure. Ex: For a subgroup that decided to change block height one step would be: Place block that is 7 cm wide, 3 cm long, and E) 2 cm, F) 5 cm, G) 8 cm, and H) 10 cm high on the white plastic.
1.	
2.	
3.	
4.	
5.	
6.	
	SciTrek Member Approval:

## Conclusions

Question: If we change the					_, what will		
	happen to						
	Variables	Trial A	Trial B	Trail C	Trial D		
	Light Color:	White			-		
	Block Height:	7 cm					
	Block Width:	3 cm			-		
	Block Length:	5 cm			-		
	Light Distance:	20 cm					
	Light Height:	25 cm			<del>                                     </del>		
	Light Angle:	90°					
	Block Material:	Wood	Foam	Metal	Cardboard		
	Data	Trial A	Trial B	Trial C	Trial D		
Measurements:	Shadow Length:	12 CM	12 cm	12 CM	12 cm		
	n conclusion from the	e results above:	claim				
ecaus	se		data				
			data				

# Underline controls, circlechanging variables and box information about data collection

# RESULTS Table



Fill out the table for each of your trials. For the variables that remain constant, write the value in *Trial E.* Then, draw an arrow through each box indicating the variable is a control.

	Variables	Trial E	Trial F	Trial G	Trial H
	Light Color:	White			<b></b>
	Block Height:				
	Block Width:				
I	Block Length:				
L	ight Distance:				
	Light Height:				
	Light Angle:				
	Other Variable				
	Predictions	Trial E	Trial F	Trial G	Trial H
wi shad a "B	in "S" in the trial that ill give the smallest low length/width and " in the trial that will the biggest shadow length/width.				
	Data	Trial E	Trial F	Trial G	Trial H
.S:	Shadow				
Measurements:	Length				
surer	Or				
Mea	Width				
	(Circle one)				

The independent variable is the changing variable and the dependent variable is the measurement.

# **RESULTS**

# Graph

☐ Determine an a numbers on th ☐ Label the x-axis Changing varia ☐ On your results measurement, Plot your data in inc Column. ☐ Graph your data	s (verti approprie giver s (horizable #2 a s table, and 4 l reasing nging v	cal) with what your riate scale which was lines. contal) with your cand #3 will only be label your measurbeing the trial with gorder. cariable value(s) (Ethat trial and write chat trial and write call.	u measured, included will allow you to grand to grand to grand to grand to grand to grand the largest measurements the grand to grand the grand to grand the grand t	ding units (Ex: Sharaph all of your dares) #1, #2, and #3 (Exe 2 or 3 changing 4, with 1 being the surement.	variables. e trial with the sma	the
□ Kepeat the pro	ocess i	or the other trials	•			
	<u> </u>					
	U					
	:					
Changing Variable #1						
-	:					
Changing Variable #2	•					

Changing Variable #3

# **CONCLUSION**

Generate a claim about how your changing variable affected your results. (Ex: The block material does not affect the shadow length.)	We can conclude
What <u>data</u> do	because
you have to support your	data
claim?	
(Remember to include your	
measurements, not trial	
<u>letters</u> .)	
Can you test the	first part (claim) of the conclusion?  NO (If you checked this box, go back and revise your claim so that it can be tested.)
The second part	of the conclusion is data because it contains a  ntist when

# **NOTES ON PRESENTATIONS**

What variables affect shadows?

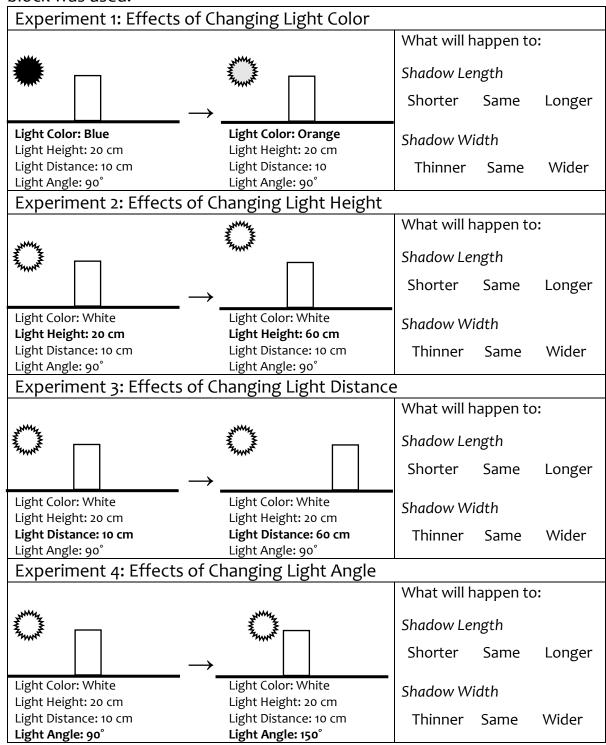
Changing Variable:						
Shadow Length Width (cm):						
Summary:						
<del>-</del>						
Changing Variable:						
Shadow Length Width (cm):						
Summary:						
Changing Variable:						
Shadow Length Width (cm):						
Summary:						
Changing Variable:						
Shadow Length Width (cm):						
Summary:						

# What variables affect shadows?

Changing Variable:		
Shadow Length Width (cm):		
Summary:		
Changing Variable:		
Shadow Length Width (cm):		
Summary:		
Changing Variable:		
Shadow Length Width (cm):		
Summary:		
Changing Variable:		
Shadow Length Width (cm):		
Summary:		 

### TIE TO STANDARDS


1. Using the given information for each experiment draw a **circle** around your **prediction** of what will happen to the shadow length and width. Once you have seen the pictures of the experiment draw a <u>box</u> around what <u>actually</u> happened to the shadow length and width. For all the experiments a 5 cm × 7 cm × 3 cm block was used.



2. What is the most important light source in your life?								
3. The sun rises in the	3. The sun rises in the and sets in the							
_	4. What causes the changes in the sun's position throughout the day?							
	5. Draw the sun's position and the corresponding shadow for each of the following times:							
A: Sunrise B: Midmorning	C: Noon	D: Afternoon	E: Sunset					
West			East					
6. What time(s) of day are shadows	the longest? _							
7. What time(s) of day are shadows the shortest?								
8. Using what you have learned abo shadow length changes over the	·	<b>.</b>	•					

How Shadow Length Varies in the Winter


to show your **predicted** values and a <u>pencil</u> line to show the <u>actual</u> data.



Midnight Noon Midnight Time

9. Using what you have learned about shadows, make a line graph showing how shadow length changes over the course of 24 hours in the summer. Use a **red** line to show your **predicted** values and a <u>pencil</u> line to show the <u>actual</u> data.

How Shadow Length Varies in the **Summer** 



10. What conclusion can you make from the graphs about the amount of daylight throughout the year?

We can conclude that the number of daylight hours in the summer is	_
than in the winter because	_
	_

11. Using the sundials below, determine what time of day it is (morning / noon / afternoon).



What time of day is it?



What time of day is it?



What time of day is it?

\_\_\_\_\_

# **EXTRA PRACTICE**

## Conclusions

### **Directions:**


On the results table, underline each <u>control</u>, circle each <u>changing variable</u>, and box information about <u>data collection</u>.

		<b></b> :14	<b>T:1</b> D
	Variables	Trial A	Trial B
	Light Color:	White	<b></b>
	Block Height:	5 cm	10 cm
	Block Width:	7 cm	<b></b>
	Light Distance:	25 cm	<b>—</b>
Light Height:		25 cm	<b></b>
	Light Angle:	90°	<b></b>
	Data	Trial A	Trial B
Measurements:	Shadow Length:	7 cm	15 cm

Can t	his group make a claim/conclusion?	Yes	No	I Don't Know	
		<b>Step 1:</b> Statement Type: C or D		the table, is the state aim, correct data, or I	
1.	the 5 cm block had a 7 cm shadow length and the 10 cm block had a 15 cm shadow length		Correc – Claim		Incorrect
2.	the block height does not affect the shadow length		Correc – Claim		Incorrect
3.	when the light height is 25 cm, a taller block results in a longer shadow		Correc - Claim		Incorrect
4.	the light distance affects the shadow length		Correc - Claim		Incorrect
5.	the block height affects the shadow length	n 	Correc – Claim		Incorrect
What	data can be used to support the correct clai	m(s) above?			

### **CROSSWORD PUZZLE**

**Directions:** Fill out the following crossword puzzle using the clues below. The list of words used for the crossword can be found on the vocabulary page of your notebook (page 1).



### **Across**

- 4) The clamp was adjusted up and down on a \_\_\_\_\_\_ to make the light height larger or smaller.
- 5) Before you carry out your experiment, you must write this to describe the steps you will take.
- 8) A statement explaining (what/how/why) the outcome of your results.
- 9) The shape and color of the shadow are examples of made during this experiment.
- 11) An explanation of the experiment followed by observations or measurements from your results.

### Down

- 1) In order to draw a conclusion from any experiment I run, I must have one \_\_\_\_\_\_.
- 2) A form of energy that makes it possible to see things.
- 3) We use data from previous experiments to come up with a \_\_\_\_\_ about what will happen in future experiments.
- 6) This is used to support your claim.
- 7) We put information into a \_\_\_\_\_ table in order to easily see which variable is changing and the values of those held constant.
- 10) A measurement telling the separation between two lines that meet at one point.



SciTrek is an educational outreach program that is dedicated to allowing 2<sup>nd</sup>-12<sup>th</sup> grade students to experience scientific practices firsthand. SciTrek partners with local teachers to present student-centered inquiry-based modules that not only emphasize the process of science but also specific grade level NGSS performance expectations. Each module allows students to design, carry out, and present their experiments and findings.

For more information, please feel free to visit us on the web at <u>scitrek.chem.ucsb.edu</u> or contact us by e-mail at scitrekelementary@chem.ucsb.edu.

SciTrek is brought to you by generous support from the following organizations:









If you would like to donate to the program or find out how you can get your company's logo on our notebooks please contact

scitrekelementary@chem.ucsb.edu.